SEAC MEETING:

SECONDARY PROGRAM REVIEW

FEBRUARY 3, 2020



Secondary Program Review

What it is and why it's necessary



What?

- TDSB currently has 111 secondary schools, with over 20,000 unused spaces
- Develop an 8-10 year plan to consolidate schools and improve access to programming, including strengthening local neighbourhood schools
- The Review will look at all types of schools, including considering the consolidation of small congregated sites or the relocation of congregated sites into existing secondary/elementary schools



Why?

- Consolidation will increase student course options and experiences
- Unused space comes at a financial cost. Money can be redirected into programming supports for students and/or into capital repairs



New Realities

Demographic Changes and the Impact on Enrolment

• The secondary panel has declined from a high of 140,433 students in 1976 to approximately 72,600 students today.

School Utilization

 As of October 31, 2019, the average utilization rate across all 111 secondary schools was 78%.

Aging Buildings

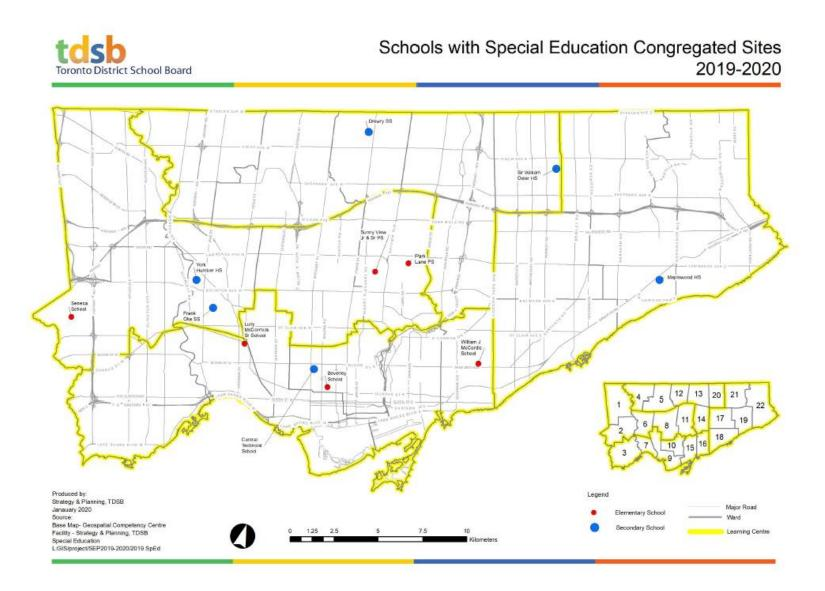
• The average age of our secondary school buildings is 64.

Change to Secondary Average Class Size

 The recent changes to secondary school class size significantly impact staffing and program offerings

Polarization of City of Toronto

• Secondary students are choosing programs and schools in higher income areas and fleeing from those in lower income areas.





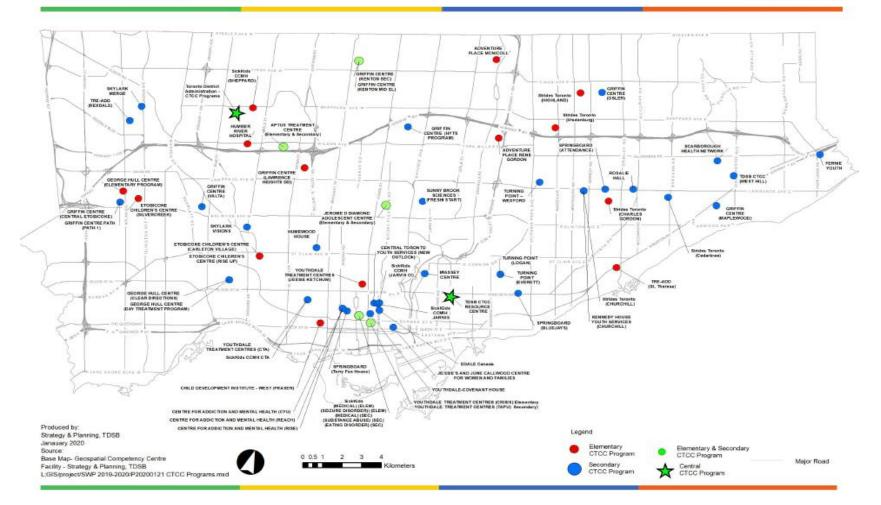
Current Enrolment and Utilization

School Name	Panel	Capacity	Enrolment (Oct 31st 2019)	Utilization
Beverley School	E	117	78	67%
Lucy McCormick Sr School	E	171	69	40%
Park Lane PS	Е	90	71	79%
Seneca School	Е	117	82	70%
Sunny View Jr & Sr PS	Е	207	71	34%
William J McCordic School	Е	153	70	46%
Central Etobicoke HS	S	378	134	35%
Drewry SS	S	399	99	25%
Frank Oke SS	S	144	86	60%
Maplewood HS	S	501	136	27%
Sir William Osler HS	S	528	195	37%
York Humber HS	S	441	164	37%





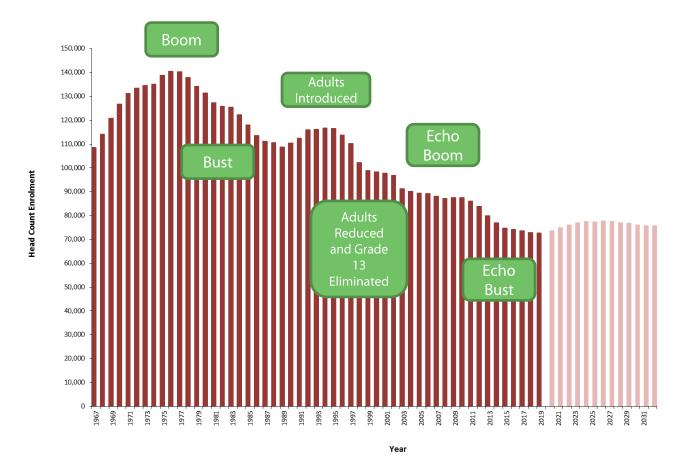
CTCC Programs 2019-2020





What's Happening with Secondary Enrolment?

- First peak in 1976.
- First low in 1989 decline of 32,000 (-23%) over 13 years.
- Second peak in 1994 growth of 8,000 (+6%) over 5 years.
- Second low in 2008 decline of 29,000 (-25%) over 14 years.
- Third peak in 2010 growth of 370 (+0.3%) over 2 years.
- Decline of 14,925 (-17%) from 2010 to now.
- Reached a period of decline and enrolment is projected to marginally increase, then stabilize



Source: TDSB Strategy and Planning



Secondary Program Review Facilitated Discussion



Secondary Program Review

- What are the positive aspects of the school your child currently attends?
- What challenges has your child experienced at your current school?
- Do you see benefits to consolidating congregated sites or the relocation of programs within existing secondary/elementary schools? If so, what? If not, please explain.
- What impact will consolidation have for CTCC?
- Any additional comments?



